

BASIC 150.xxx.xxx - single door

Reinforced glassfibre polyester parts, sandwich construction, insulated with polyurethane foam core Textured surface in grey RAL 7032

Protection class IP 65

Vertical c-rails provided at the rear wall

Door with 3-point locking device and burglaryresistant swing handle with profile cylinder to

DIN 18252

Arrangement

Floor: Sandwich-floor with PU-foam core 25 mm

(standard)

Upon special request: GRP 5 mm

GRP 5 mm with opening size (see data sheet

SD525-xe,floor version C BASIC)

☐ FA/FS ☐ Acrylic glass/ ☐ Safety glass window

□C-VA Vertical c-rails in stainless steel

instead of aluminium

GO antistatic to avoid electrostatic charges

according to EN IEC 60079-0

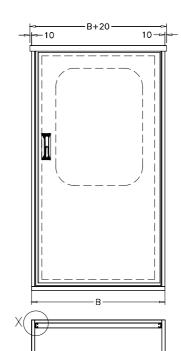
SB Floor fastening

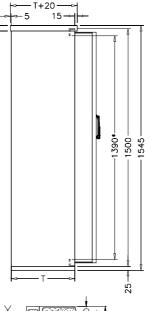
WA Wall fastening ☐inside/ ☐outside

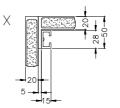
SZ Ground vault for installation in the ground

Options

MP Mounting plate







^{*} clear width

	Sizes (mm) with floor			
Type	Н	В	b	Т
150.040.030				300
150.040.040				400
150.040.060		440	290	600
150.040.080				800
150.040.100	1545			1000
150.060.030	1545	640	490	300
150.060.040				400
150.060.060				600
150.060.080				800
150.060.100				1000

	Sizes (mm) with floor				
Type	Н	В	b	Т	
150.080.030	1545	840	690	300	
150.080.040				400	
150.080.060				600	
150.080.080				800	
150.080.100				1000	
150.100.030		1040	890	300	
150.100.040				400	
150.100.060				600	
150.100.080				800	
150.100.100				1000	